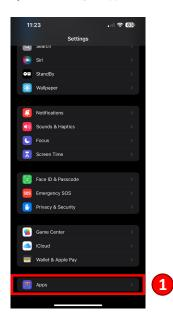


iPhone Browser Instructions for Tableau Dashboards

FOR SAFARI

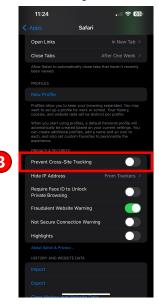
1) Select Settings > Apps



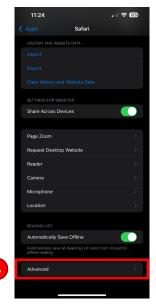
2) Select Safari



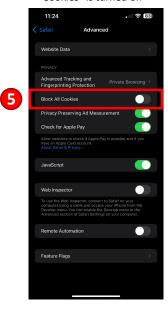
Make sure "Prevent Cross-Site Tracking" is turned off



4) Scroll down and select "Advanced"

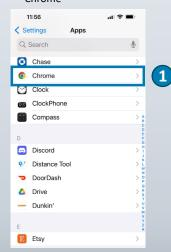


5) Make sure "Block All Cookies" is turned off



FOR CHROME

1) Select Settings > Apps > Chrome



2) Make sure "Allow Cross-Website Tracking" is ON



Follow these instructions to adjust your iPhone or iPad settings to view Tableau dashboards on the DoD OIG website.

Once you've followed these steps, return to the webpage and refresh the page.